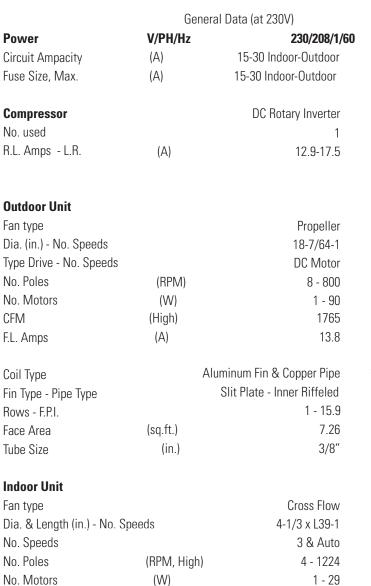
Split System Submittal Data System: 26KS72R Indoor/Outdoor: KHS2672R/C2672R

Wall Mounted Air Conditioner

SANYO	
Building	Life.

Construction:	 	
Unit #:		
Drawing #:		
0		

Approval:_ Date:



CFM	(HI/Med/Lo) 559/475/3	
Indoor Sound Rating	(Hi) (dB-A)	48
F.L. Amps	(A)	0.31
Coil Type	Aluminum P	late Fin & Copper Tube
Fin Type - Pipe Type	SI	it Plate - Inner Riffeled
Rows - F.P.I.		2 - 24.1
Face Area	(sq.ft.)	2.57
Tube Size	(in.)	9/32"

(in.)

1-1/4"

Drain Connection Size



Refrigerant			R410A	
Lbs R410a (outdoor u	(outdoor unit) 4.19			
Control	Electric Expansion Valve			
Connection		Flare		
Line Length, Max (ft.)			165	
Lift Difference, Max (ft	.) 50 (c	outdoor low	ver), 100 (outdoor higher)	
Line Size	(in	. O.D. Disch	narge) 3/8"	
Line Size	(i	(in. O.D. Suction) 5/8"		
Dimensions	(in.	١	H x W x D	
Indoor Unit				
	(Uncrated)		63/64 x 44-7/8 x 8-31/32	
Outdoor Unit	(Crated) 15-11/32 x 47-27/32 x 11-17/32 (Uncrated) 30-23/32 x 37 x 13-3/8		30-23/32 x 37 x 13-3/8	
outdoor onit	(Crated)	2/ 21	/32 x 39-31/32 x 16-3/32	
	(Grateu)	34-31/	JZ X JJ-J1/JZ X 10-J/JZ	
Weight	1	ndoor	Outdoor	
Net	(lbs.)	40	128	
Shipping	(lbs.)	44	148	
		Indoor	Outdoor	
Shipping Volume	(cu.ft.)	4.9	13.0	
Performance Data @	ARI Standa	rd Conditio	ons (230/208V)	
Cooling				
Total Capacity		(BTU/H)	25,200 (9,500-25,200)	
Sensible Capacity		(BTU/H)	14,790	
Latent Capacity		(BTU/H)	10,410	
SEER			14.9	
Dehumidification		(Pints/H)	8.1	
Amps		(A)	15.3/16.9	
Power Inputs		(VV)	2,840/2,840	
Outdoor Sound Rating	(d	B-A)	49	

>>>> Dimensions

Features

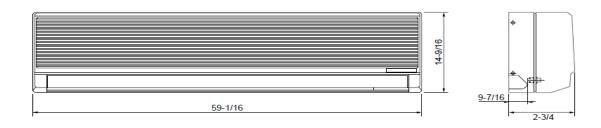
Controls		Microprocessor
Remote Controller	LCD Wireless Typ	e, Temp. Sensor Built In
Temperature Control		IC Thermostat
Timer		24 Hr. Program
Night Setback		Built-In
Air Louver	(Horizontal)	Manual
	(Vertical)	Automatic
Power Failure Automatic	Restart	Built-In
Self-Diagnosis		Built-In
Air Filter		Washable, Anti-Mold

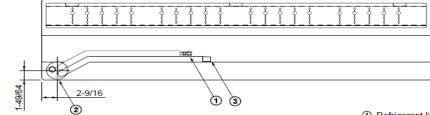
Options

•	
Refrigerant Line Set	Available
Fresh Air Intake	N/A
Airduct Extension	N/A
Indoor Frame Extension	N/A
Condensate Drain Pump	Available
Non-Removeable Remo-con Bracket	Available

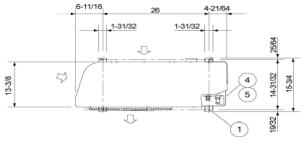
Operating Range

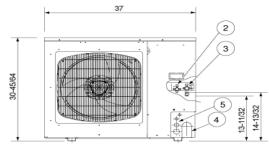
		Indoor Air Intake Temp.	Outdoor Air Intake Temp.
Cooling			
	Maximum	95F DB/71F WB	115F DB
	Minimum	67F DB/57F WB	OF DB

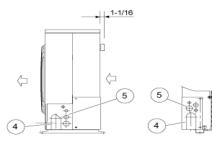




Refrigerant liquid line (3/8") Flare connection
Refrigerant gas line (5/8") Flare connection
Drain hose OD 1-3/128







Dimension: inch



1234 Hole for anchor bolt (4-R6.5) / Anchor bolt: M10 Refrigerant tube joint (4–46.5) / Anchor bolt: M10 Refrigerant tube joint (liquid line tube) • Flare connection 3/8 in (9.52 mm) Refrigerant tube joint (gas line tube) • Flare connection 5/8 in (15.88 mm) Refrigerant tubing inlet (knock-out hole) Power supply inlet (knock-out hole \overlag8, \overlag92, \overlag919, \overlag916 mm) 5

PERFORMANCE Ð